# Smt. Narsamma Arts, Commerce & Science College,

### Kiran Nagar, Amravati

\*\*Internal Examination Committee - Annual Planning: 2021-2022\*\*

#### Aim:

- The aim of internal exam committee is to carry out Unit Test and Common Test examination in both even and odd semester, publish results, keeping record of each and every issue related to the examination.
- An exam is just like a type of healthy competition for proving more knowledge and skill
- Exams have an important role in the process of learning and in the whole educational institution
- Exams and tests are great way to access what the students have learned with regards to particular subjects
- Strength and weaknesses can also be accessed through exams
- An exam is for self-improvement

#### **Objectives:**

- To develops confidence which increases a student's personality in a hard-working manner
- To evaluates the student's ability of learning
- To learn the lesson of patience, discipline and leadership through exams
- To develops thinking, logic and makes quick decision-making
- To analysis of the students understanding and grasping power
- Gives you the ability to stay focused under pressure

#### **Working Mechanism:**

- > Semester wise unit test should be conducted to find slow learners
- > Semester wise common test would be conducted to evaluate complete syllabus
- > Setting of time table of unit test and common test
- > Setting of question papers, invigilation duties and moderation at department level
- > Display of exam notices followed by time table well before commencement of exam

- Display of notice for concerned faculty member well in advanced before commencement of examination.
- > Evaluated answer sheets are supposed to be shown by teachers to concerned students for their information and any grievances with respect to evaluation before submission of results to exam committee
- ➤ The results of Unit Test and Common Test should be collected by exam committee within five days after exams
- > Solving grievances, if any, with respect to examination work
- ➤ Internal Assessment should be conducted at departmental level

## Plan of Internal Examination 2021-22

#### For odd semester:

Sr. No.	Internal Examination Activity of the College (For UG & PG)	Month		
1	Unit Test	December Third week 2021		
2	Internal Test	Own convenience (at Departmental level )		
3	Common Test	January second week 2022		
4	Result	Within five days after each exam		

#### For even semester:

Sr. No.	Internal Examination Activity of the College (For UG & PG)	Month	
1	Unit Test	April second week 2022	
2	Internal Test	Own convenience (at Departmental level )	
3	Common Test	May second week 2022	
4	Result	Within five days after each exam	

Incharge
Dr. V. A. Sharma
Internal Examination Committee

Member:

Dr. Dinesh N. Satange Dr. M. D. Tambekar

#### Smt. Narasamma Arts, Commerce and Science College, Kiran Nagar, Amravati. Internal Examination Committee 2021-22

The attendance sheet and result sheet are provided to the departments in the following formats.

# **Unit Test/Common Test Attendance Sheet-UG**

Sr.No	Name of the students	Signature	

- Below 40% result will be slow learners
- Above 70% result will be advanced learners

Date: Unit Test/ Common Test
Attendance Sheet- PG

Sr. No	Name of Students	Common TestPaper-I	Common Test Paper-II	Common Test Paper-III	Common Test Paper-IV	Common Test Paper-V
1						
2						

\_Signature of Concerning Teachers:

**Signature with Seal of HOD:** 

# **Internal Test Mark Sheet**

Sr.No	Name of the students	Marks Obtained	Result	Remarks

### Unit Test/Common Test Mark sheet -UG

Max. Marks: Department of .....

Sr.	Class	No of the	No of the	No of	No of	Result
No.		Students	Students	Students	Students	In %
		Admitted	Appeared	Pass	fail	
1	B.Sc.I/B.A.I/B.Com.I					
2	B.Sc.II/B.A.II/B.Com.II					
3	B.Sc.III/B.A.III/B.Com.III					

### Unit Test/ Common Test Mark Sheet- PG

Max. Marks: Department of .....

Sr.N	Name of Students	Common Test Paper-I Marks	Common Test Paper-I Result	Common Test Paper-II Marks	Common Test Paper-II Result
1					
2					
3					
4					
5					
6					
7					

Total Students
Present:
Total Students Absent:
Total Students Pass:
Total Students Fail:
Pass Percentage

**Signature of Concerning Teachers:** 

**Signature with Seal of HOD:** 

# Smt. Narsamma Arts, Commerce and Science College, Kiran Nagar Amravati Internal Examination Committee

Session 2022-23 (Odd Semester)

## **Notice**

All faculties are informed that the internal examination committee has organized Unit Test and common test for UG/PG students. The timetable, result sheet and attendance sheet are attached. Keep ready these records in the departmental files in soft copies and hard copies. The Unit Test should be conducted from 12-10-2022 at departmental level during lecture time on 20 marks. Common test will be conducted from 17-11-2022 and schedule for common test will be displayed in the month of November (for students information).

Note that the results, marksheets of the unit test should be sent to Internal Examination committee within five days after each paper at <a href="mailto:snacsiexcom@gmail.com">snacsiexcom@gmail.com</a>.

# **Unit Test Time Table for UG Science Faculty**

Sr.	Date	Subject	In lecture Time
No.			
1	12/10/2022	MTH- I/ BOT	
2	13/10/2022	EVS/CPS	
3	14/10/2022	INC/CHE	
4	15/10/2022	MTH- II	
5	17/10/2022	PHY	
6	18/10/2022	B.Sc. I – English	
7	19/10/2022	B.Sc. I- Marathi.	

# **Arts Faculty**

Sr. No.	Date	Subject	In lecture Time
1	12/10/2022	Marathi	
2	13/10/2022	English	
3	14/10/2022	History	
4	15/10/2022	Economics	
5	17/10/2022	Sociology	
6	18/10/2022	Political Science	
7	19/10/2022	English Lit./ Marathi Lit.	

# **Commerce Faculty**

Sr. No.	Date	Subject	In lecture Time
1	12/10/2022	Marathi	
2	13/10/2022	English	
3	14/10/2022	Principles of Economics/Auditing	
4	15/10/2022	Advanced accountancy/Company accounts/Cost accounting	
5	17/10/2022	Principles of Business Organization/Business Mathematics	
6	18/10/2022	Com. Fun. Operating systems-I/Monitory system	
7	19/10/2022	Information Technology business data processing-I	

# Unit Test Time Table for PG (M.Sc. –I/II)

Sr.	Date	Subject	In lecture
No.			Time
1	12/10/2022	MTH- I/CPS-I/INC-I/CHE-I/EVS-I	
2	13/10/2022	MTH- II/CPS-II/INC-II/CHE-II/EVS-II	
3	14/10/2022	MTH- III/CPS-III/INC-III/CHE-III/EVS-III	
4	15/10/2022	MTH- IV/CPS-IV/INC-IV/CHE-IV/EVS-IV	
5	17/10/2022	MTH- V/CPS-V/INC-V/CHE-V/EVS-V	

Note That the Unit Test result should be sent to Internal Examination Committee in the following format only.

Sr. No.	Class	No. of Stud. Admitted	No. of Stud. Appeared	No. of Stud. Pass	No. of Stud. Fail	Results in % (Out of Appeared Stud.)
1	B.Sc. I/B.A. I/B.Com. I					
2	B.Sc. II/B.A. II/B.Com. II					
3	B.Sc. II/B.A. II/B.Com. II					
4	M.Sc. I					
5	M.Sc. II					

Incharge

**Internal Examination Committee** 

# Smt. Narsamma Arts, Commerce & Science College,

Kiran Nagar, Amravati

\*\*Internal Examination Committee - Annual Report: 2021-2022\*\*

The committee composes the internal examination for each department of the college. The internal examination is the set of examinations that are conducted by the college before the final exams which help to qualify the final exams. It reduces the burden and tension related to the final examination. The Committee reports on the internal exam conduction and submits the report annually to IQAC at the end of each academic year which as follows.

## **Internal Examination – (2021-2022)**

#### For odd semester:

The committee has conducted unit test and common test for odd semester for UG and PG students.

#### **❖** Unit Test:

It was conducted at the departmental level in lecture timings through online mode on MCQs based for 20 Marks. The test was conducted from 16/12/2021 to 23/12/2021.

#### **Unit Test Result:**

The results of the Unit Test were collected by the exam committee within five days after exams at <a href="widyasharma700@gmail.com">widyasharma700@gmail.com</a> or Narsamma- Staff Council WhatsApp group in the following format.

#### **Unit Test Result**

## Session 2021-22 (Odd Semester)

#### **Industrial Chemistry**

Sr. No.	Class	No. of Stud. Admitted	No. of Stud. Appeared	No. of Stud. Pass	No. of Stud. Fail	Results in % (Out of Appeared Stud.)
1	B.Sc. I Sem-I	17	15	15	00	100.00%
2	B.Sc. II Sem-III	31	30	30	00	100.00%
3	B.Sc. III Sem-V	20	19	19	00	100.00%

4	M.Sc. I Sem-I	30	30	30	00	100.00%
5	M.Sc. II Sem-III	29	29	29	00	100.00%

## Mathematics

Sr. No.	Class	No. of Stud. Admitted	No. of Stud. Appeared	No. of Stud. Pass	No. of Stud. Fail	Results in % (Out of Appeared Stud.)
1	B.Sc. I Sem-I	23	15	12	03	80.00%
2	B.Sc. II Sem-III	47	36	30	06	83.33%
3	B.Sc. III Sem-V	29	22	21	01	95.45%
4	M.Sc. I Sem-I	40	38	37	01	96.84%
5	M.Sc. II Sem-III	59	58	55	04	94.23%

## **Physics**

Sr.	Class	No. of Stud.	No. of Stud.	No. of	No. of	Results in % (Out
No.		Admitted	Appeared	Stud. Pass	Stud. Fail	of Appeared
						Stud.)
1	B.Sc. I Sem-I	26	21	20	01	95.24%
2	B.Sc. II Sem-III	51	51	49	02	96.08%
3	B.Sc. III Sem-V	25	25	25	00	100.00%

# **Computer Science**

Sr. No.	Class	No. of Stud. Admitted	No. of Stud. Appeared	No. of Stud. Pass	No. of Stud. Fail	Results in % (Out of Appeared Stud.)
1	B.Sc. I Sem-I	29	21	21	00	100.00%
2	B.Sc. II Sem-III	47	46	45	01	97.83%
3	B.Sc. III Sem-V	33	31	30	01	96.77%
4	M.Sc. I Sem-I	30	30	30	00	100.00%
5	M.Sc. II Sem-III	27	27	27	00	100.00%

### **Environmental Science**

Sr. No.	Class	No. of Stud. Admitted	No. of Stud. Appeared	No. of Stud. Pass	No. of Stud. Fail	Results in % (Out of Appeared Stud.)
1	B.Sc. I Sem-I	36	28	25	03	89.28%
2	B.Sc. II Sem-III	34	34	33	01	97.05%
3	B.Sc. III Sem-V	55	55	53	02	96.36%
4	M.Sc. I Sem-I	29	29	29	00	100.00%
5	M.Sc. II Sem-III	25	25	25	00	100.00%

# **Botany**

Sr. No.	Class	No. of Stud. Admitted	No. of Stud. Appeared	No. of Stud. Pass	No. of Stud. Fail	Results in % (Out of Appeared Stud.)
1	B.Sc. I Sem-I	36	27	27	00	100.00%
2	B.Sc. II Sem-III	34	34	33	01	97.00%
3	B.Sc. III Sem-V	55	55	55	00	100.00%

# Chemistry

Sr. No.	Class	No. of Stud. Admitted	No. of Stud. Appeared	No. of Stud. Pass	No. of Stud. Fail	Results in % (Out of Appeared Stud.)
1	B.Sc. I Sem-I	46	25	25	00	100.00%
2	B.Sc. II Sem-III	44	41	38	03	98.62%
3	B.Sc. III Sem-V	62	62	62	00	100.00%
4	M.Sc. I Sem-I	30	30	30	00	100.00%
5	M.Sc. II Sem-III	27	27	27	00	100.00%

# English

S	r.	Class	No. of Stud.	No. of Stud.	No. of	No. of	Results in %

No.		Admitted	Appeared	Stud. Pass	Stud. Fail	(Out of Appeared Stud.)
1	B.A. I Sem-I English (Compulsory)	93	60	41	19	68.33%
	B.A. I Sem-I English Literature	37	13	11	02	84.61%
2	B.A. II Sem-III English (Compulsory)	101	63	33	30	52.38%
	B.A. II Sem-III English Literature	24	15	10	05	66.66%
3	B.A. III Sem-V English (Compulsory)		51	42	09	82.35%
	B.A. III Sem-V English Literature	21	10	07	03	70.00%
4	B.Sc. I Sem I	75	56	51	05	91.07%

# Marathi

Sr. No.	Class	No. of Stud. Admitted	No. of Stud. Appeared	No. of Stud. Pass	No. of Stud. Fail	Results in % (Out of Appeared Stud.)
1	B.A. I Sem-I Marathi (Compulsory)	90	28	26	02	93.00%
	B.A. I Sem-I Marathi Literature	42	21	20	01	95.00%
2	B.A. II Sem-III Marathi (Compulsory)	100	37	36	01	97.00%
	B.A. II Sem-III Marathi Literature	44	19	18	01	92.00%
3	B.A. III Sem-V Marathi (Compulsory)	82	41	40	01	95.00%
	B.A. III Sem-V Marathi Literature	38	14	14	00	100.00%

4	B.Sc. I Sem I	75	38	36	02	94.00%

# **Political Science**

Sr. No.	Class	No. of Stud. Admitted	No. of Stud. Appeared	No. of Stud. Pass	No. of Stud. Fail	Results in % (Out of Appeared Stud.)
1	B.A. I Sem-I	45	27	18	09	66.66%
2	B.A. II Sem-III	59	35	24	09	68.57%
3	B.A. III Sem-V	50	31	29	02	93.54%

## **Economics**

Sr. No.	Class	No. of Stud. Admitted	No. of Stud. Appeared	No. of Stud. Pass	No. of Stud. Fail	Results in % (Out of Appeared Stud.)
1	B.A. I Sem-I	32	10	08	02	80.00%
2	B.A. II Sem-III	42	15	15	00	100.00%
3	B.A. III Sem-V	29	12	12	00	100.00%

# History

Sr. No.	Class	No. of Stud. Admitted	No. of Stud. Appeared	No. of Stud. Pass	No. of Stud. Fail	Results in % (Out of Appeared Stud.)
1	B.A. I Sem-I	48	33	28	05	84.84%
2	B.A. II Sem-III	56	39	25	14	64.00%
3	B.A. III Sem-V	54	38	29	09	76.31%

# Sociology


Sr. No.	Class	No. of Stud. Admitted	No. of Stud. Appeared	No. of Stud. Pass	No. of Stud. Fail	Results in % (Out of Appeared Stud.)
1	B.A. I Sem-I	52	17	17	00	100.00%
2	B.A. II Sem-III	64	30	30	00	100.00%
3	B.A. III Sem-V	48	23	23	00	100.00%

#### Commerce


Sr. No.	Class	No. of Stud. Admitted	No. of Stud. Appeared	No. of Stud. Pass	No. of Stud. Fail	Results in % (Out of Appeared Stud.)
1	B.Com. I Sem-I	38	34	30	04	78.94%
2	B.Com. II Sem-III	63	60	57	03	90.47%
3	B.Com. III Sem-V	60	60	57	03	95.00%

The unit test results are shown graphically for both UG and PG students as follows.

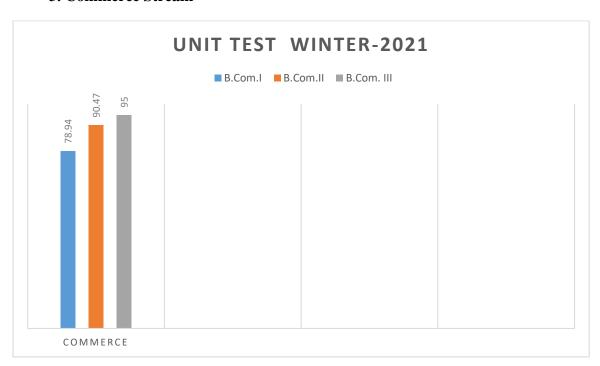
### 1. Science stream



#### 2. Arts stream




#### 3. Commerce Stream



**Result for P.G. Examination** 

#### 1. Science stream



#### **❖** Internal Test

The Internal test was conducted at departmental level in lecture timings through online mode on MCQs at their own convenient date.

#### **\*** Common Test

The test was conducted at the departmental level in lecture timings through online mode on MCQs based for 80 Marks. The test was conducted from 05/01/2022 to 12/01/2022.

#### **Common Test Result:**

The results of the Common Test were collected by the exam committee within five days after exams at <a href="widyasharma700@gmail.com">widyasharma700@gmail.com</a> or Narsamma- Staff Council WhatsApp group in the following format.

## **Common Test Result**

## Session 2021-22 (Odd Semester)

## **Industrial Chemistry**

Sr. No.	Class	No. of Stud. Admitted	No. of Stud. Appeared	No. of Stud. Pass	No. of Stud. Fail	Results in % (Out of Appeared Stud.)
1	B.Sc. I Sem-I	17	17	17	00	100.00 %
2	B.Sc. II Sem-III	31	29	29	00	100.00%
3	B.Sc. III Sem-V	20	20	19	01	95.00%
4	M.Sc. I Sem-I	30	30	30	00	100.00%
5	M.Sc. II Sem-III	29	29	29	00	100.00%

## **Mathematics**

Sr. No.	Class	No. of Stud. Admitted	No. of Stud. Appeared	No. of Stud. Pass	No. of Stud. Fail	Results in % (Out of Appeared Stud.)
1	B.Sc. I Sem-I	23	16	15	01	98.00%
2	B.Sc. II Sem-III	47	36	33	03	91.67%
3	B.Sc. III Sem-V	29	26	24	02	92.31%
4	M.Sc. I Sem-I	40	38	33	05	88.69%
5	M.Sc. II Sem-III	59	59	59	00	100.00%

# **Physics**

Sr. No.	Class	No. of Stud. Admitted	No. of Stud. Appeared	No. of Stud. Pass	No. of Stud. Fail	Results in % (Out of Appeared Stud.)
1	B.Sc. I Sem-I	27	27	21	06	78.00%
2	B.Sc. II Sem-III	51	46	42	04	91.00%
3	B.Sc. III Sem-V	32	32	29	03	91.00%

# **Computer Science**

Sr. No.	Class	No. of Stud. Admitted	No. of Stud. Appeared	No. of Stud. Pass	No. of Stud. Fail	Results in % (Out of Appeared Stud.)
1	B.Sc. I Sem-I	29	24	24	00	100.00%
2	B.Sc. II Sem-III	47	43	39	03	90.70%
3	B.Sc. III Sem-V	33	31	31	00	100.00%
4	M.Sc. I Sem-I	30	29	29	01	97.00%
5	M.Sc. II Sem-III	27	27	27	00	100.00%

## **Environmental Science**

Sr. No.	Class	No. of Stud. Admitted	No. of Stud. Appeared	No. of Stud. Pass	No. of Stud. Fail	Results in % (Out of Appeared Stud.)
1	B.Sc. I Sem-I	36	30	30	00	100.00%
2	B.Sc. II Sem-III	34	29	28	01	96.55%
3	B.Sc. III Sem-V	55	52	50	03	94.54%
4	M.Sc. I Sem-I	30	27	26	04	87.00%
5	M.Sc. II Sem-III	25	25	24	01	96.00%

# Botany

Sr. No.	Class	No. of Stud. Admitted	No. of Stud. Appeared	No. of Stud. Pass	No. of Stud. Fail	Results in % (Out of Appeared Stud.)
1	B.Sc. I Sem-I	36	28	28	00	100.00%
2	B.Sc. II Sem-III	34	32	32	00	100.00%
3	B.Sc. III Sem-V	55	55	55	00	100.00%

# Chemistry

Sr. No.	Class	No. of Stud. Admitted	No. of Stud. Appeared	No. of Stud. Pass	No. of Stud. Fail	Results in % (Out of Appeared Stud.)
1	B.Sc. I Sem-I	46	23	23	00	100.00%
2	B.Sc. II Sem-III	46	46	46	00	100.00%
3	B.Sc. III Sem-V	64	60	60	00	100.00%
4	M.Sc. I Sem-I	30	30	30	00	100.00%
5	M.Sc. II Sem-III	27	27	27	00	100.00%

# English

Sr. No.	Class	No. of Stud. Admitted	No. of Stud. Appeared	No. of Stud. Pass	No. of Stud. Fail	Results in % (Out of Appeared Stud.)
1	B.A. I Sem-I English (Compulsory)	94	49	47	02	96.00%
	B.A. I Sem-I English Literature	37	21	17	04	80.95%
2	B.A. II Sem-III English (Compulsory)	101	58	54	04	93.00%
	B.A. II Sem-III English Literature	24	15	10	05	66.66%
3	B.A. III Sem-V English (Compulsory)		51	42	09	82.35%
	B.A. III Sem-V English Literature	21	11	10	01	90.90%
4	B.Sc. I Sem I	75	56	51	05	91.07%

# Marathi

Sr. No.	Class	No. of Stud. Admitted	No. of Stud. Appeared	No. of Stud. Pass	No. of Stud. Fail	Results in % (Out of Appeared Stud.)
1	B.A. I Sem-I Marathi (Compulsory)	90	35	34	01	96.00%

	B.A. I Sem-I Marathi Literature	42	26	24	02	92.00%
2	B.A. II Sem-III Marathi (Compulsory)	100	39	36	03	91.00%
	B.A. II Sem-III Marathi Literature	44	17	16	01	89.00%
3	B.A. III Sem-V Marathi (Compulsory)	82	44	42	02	92.00%
	B.A. III Sem-V Marathi Literature	38	19	18	01	90.00%
4	B.Sc. I Sem I	75	31	30	01	93.00%

## **Political Science**

Sr. No.	Class	No. of Stud. Admitted	No. of Stud. Appeared	No. of Stud. Pass	No. of Stud. Fail	Results in % (Out of Appeared
110.		Taumiteu	rippeared		Studi I un	Stud.)
1	B.A. I Sem-I	56	31	31	00	100.00%
2	B.A. II Sem-III	70	50	50	00	100.00%
3	B.A. III Sem-V	53	33	33	00	100.00%

## **Economics**

Sr. No.	Class	No. of Stud. Admitted	No. of Stud. Appeared	No. of Stud. Pass	No. of Stud. Fail	Results in % (Out of Appeared Stud.)
1	B.A. I Sem-I	35	20	20	00	100.00%
2	B.A. II Sem-III	42	30	30	00	100.00%
3	B.A. III Sem-V	28	20	20	00	100.00%

## History

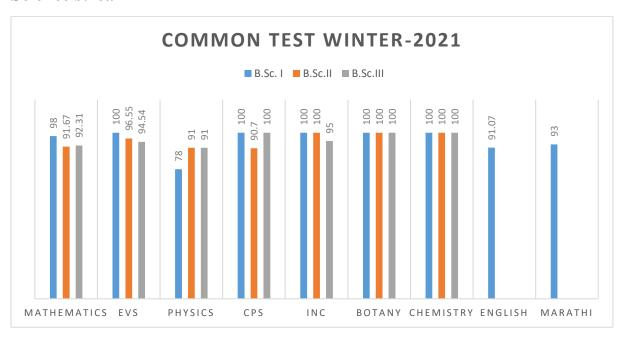
Sr.	Class	No. of Stud.	No. of Stud.	No. of	No. of	Results in % (Out
No.		Admitted	Appeared	Stud. Pass	Stud. Fail	of Appeared
						Stud.)
1	B.A. I Sem-I	53	31	27	04	87.00%
2	B.A. II Sem-III	56	33	33	00	100.00%
3	B.A. III Sem-V	54	38	38	00	100.00%

# Sociology


Sr.	Class	No. of Stud.	No. of Stud.	No. of	No. of	Results in % (Out
No.		Admitted	Appeared	Stud. Pass	Stud. Fail	of Appeared
						Stud.)
1	DAIC I	52	10	10	00	100 000/
1	B.A. I Sem-I	52	18	18	00	100.00%
2	B.A. II Sem-III	64	20	20	00	100.00%
3	B.A. III Sem-V	48	30	30	00	100.00%

The common test result shown by graphically for both UG and PG students as follows.

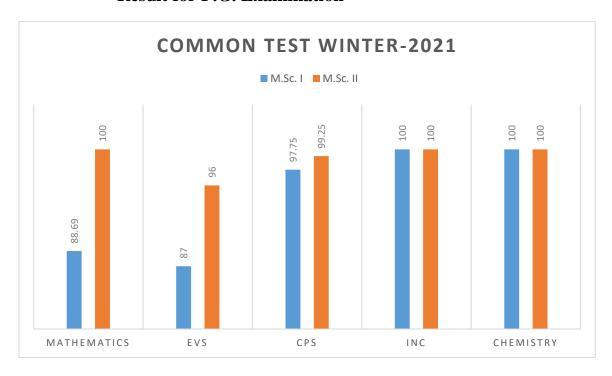
## 1. Science stream



#### 2. Arts stream



**Result for P.G. Examination** 



## For even semester:

The committee has conducted unit test and common test for even semester of UG and PG students.

### **Unit Test:**

It was conducted at the departmental level in lecture timings in a descriptive pattern based for 20 Marks. The test was conducted from 06/04/2022 to 13/04/2022.

#### **Unit Test Result:**

The results of the Unit Test were collected by the exam committee within five days after exams at <a href="mailto:snacsiexcom@gmail.com">snacsiexcom@gmail.com</a> in the following format.

#### **Unit Test Result**

#### Session 2021-22 (Even Semester)

#### **Industrial Chemistry**

Sr. No.	Class	No. of Stud. Admitted	No. of Stud. Appeared	No. of Stud. Pass	No. of Stud. Fail	Results in % (Out of Appeared Stud.)
1	B.Sc. I Sem-II	19	13	05	08	38.46%
2	B.Sc. II Sem-IV	31	19	06	13	31.57%
3	B.Sc. III Sem-VI	20	14	14	00	100.00%
4	M.Sc. I Sem-II	60	40	40	00	100.00%
5	M.Sc. II Sem-IV	29	26	26	00	100.00%

#### **Mathematics**

Sr. No.	Class	No. of Stud. Admitted	No. of Stud. Appeared	No. of Stud. Pass	No. of Stud. Fail	Results in % (Out of Appeared Stud.)
1	B.Sc. I Sem-II	23	16	02	14	12.50%
2	B.Sc. II Sem-IV	47	37	14	23	37.84%

3	B.Sc. III Sem-VI	29	24	13	11	54.17%
4	M.Sc. I Sem-II	40	28	16	12	57.12%
5	M.Sc. II Sem-VI	59	44	27	17	61.36%

# **Physics**

Sr. No.	Class	No. of Stud. Admitted	No. of Stud. Appeared	No. of Stud. Pass	No. of Stud. Fail	Results in % (Out of Appeared Stud.)
1	B.Sc. I Sem-II	26	30	27	03	90.00%
2	B.Sc. II Sem-IV	51	45	36	09	80.00%
3	B.Sc. III Sem-VI	25	26	24	02	92.00%

# **Computer Science**

Sr. No.	Class		No. of Stud. Admitted	No. of Stud. Appeared	No. of Stud. Pass	No. of Stud. Fail	Results in % (Out of Appeared Stud.)
1	B.Sc. I Sem-	II	29	25	08	23	32.00%
2	B.Sc. II Sem	-IV	47	38	09	29	24.00%
3	B.Sc. III Sem-VI		33	27	1	26	04.00%
4	M.Sc. I Sem-II	JAVA	29	28	28	00	100.00%
		DS	29	26	14	12	53.80%
		SE	29	27	22	05	81.50%
		CC	29	27	18	09	66.70%
5	M.Sc. II Sem-IV	AI	27	26	13	13	50.00%
	Seni-i v	DAA	27	26	06	20	23.10%
		NS	27	26	13	13	50.00%
		Mo.Co.	27	26	25	01	96.20%

## **Environmental Science**

Sr. No.	Class	No. of Stud. Admitted	No. of Stud. Appeared	No. of Stud. Pass	No. of Stud. Fail	Results in % (Out of Appeared Stud.)
1	B.Sc. I Sem-II	36	22	00	22	00.00%
2	B.Sc. II Sem-IV	34	25	17	08	68.00%
3	B.Sc. III Sem-VI	55	47	25	30	53.00%
4	M.Sc. I Sem-II	29	25	25	00	100.00%
5	M.Sc. II Sem-IV	25	25	25	00	100.00%

## **Botany**

Sr. No.	Class	No. of Stud. Admitted	No. of Stud. Appeared	No. of Stud. Pass	No. of Stud. Fail	Results in % (Out of Appeared Stud.)
1	B.Sc. I Sem-II	37	24	24	00	100.00%
2	B.Sc. II Sem-IV	30	27	20	07	74.00%
3	B.Sc. III Sem-VI	55	51	50	01	98.00%

# Chemistry

Sr. No.	Class	No. of Stud. Admitted	No. of Stud. Appeared	No. of Stud. Pass	No. of Stud. Fail	Results in % (Out of Appeared Stud.)
1	B.Sc. I Sem-II	45	15	3	12	20.00%
2	B.Sc. II Sem-IV	44	38	35	03	92.10%
3	B.Sc. III Sem-VI	62	45	45	00	100.00%
4	M.Sc. I Sem-II	60	40	40	00	100.00%
5	M.Sc. II Sem-IV	27	26	26	00	100.00%

# English

Sr.	Class	No. of Stud.	No. of Stud.	No. of	No. of	Results in %
No.		Admitted	Appeared	Stud. Pass	Stud.	(Out of

					Fail	Appeared Stud.)
1	B.A. I Sem-II English (Compulsory)	93	27	15	12	56.00%
	B.A. I Sem-II English Literature	34	14	12	02	85.71%
2	B.A. II Sem-IV English (Compulsory)	101	49	33	16	67.00%
	B.A. II Sem-IV English Literature	24	09	06	03	30.00%
3	B.A. III Sem-VI English (Compulsory)	81	16	16	00	100.00%
	B.A. III Sem-VI English Literature	21	12	10	02	83.33%
4	B.Sc. I Sem II	75	9	9	00	100.00%

# Marathi

Sr. No.	Class	No. of Stud. Admitted	No. of Stud. Appeared	No. of Stud. Pass	No. of Stud. Fail	Results in % (Out of Appeared Stud.)
1	B.A. I Sem-II Marathi (Compulsory)	90	49	42	07	86.00%
	B.A. I Sem-II Marathi Literature	42	27	25	02	92.00%
2	B.A. II Sem-IV Marathi (Compulsory)	100	56	46	10	82.00%
	B.A. II Sem-IV Marathi Literature	44	25	22	03	88.00%
3	B.A. III Sem-VI Marathi (Compulsory)	82	37	34	03	92.00%
	B.A. III Sem-VI Marathi Literature	38	22	20	02	91.00%
4	B.Sc. I Sem II	75	46	20	26	43.00%

## **Political Science**

Sr. No.	Class	No. of Stud. Admitted	No. of Stud. Appeared	No. of Stud. Pass	No. of Stud. Fail	Results in % (Out of Appeared Stud.)
1	B.A. I Sem-II	62	34	33	01	97.00%
2	B.A. II Sem-IV	59	40	39	01	97.00%
3	B.A. III Sem-VI	50	35	35	00	100.00%

## **Economics**

Sr.	Class	No. of Stud.	No. of Stud.	No. of	No. of	Results in % (Out
No.		Admitted	Appeared	Stud. Pass	Stud. Fail	of Appeared
						Stud.)
1	D A I Com II	22	10	02	16	16.000/
1	B.A. I Sem-II	32	19	03	16	16.00%
2	B.A. II Sem-IV	42	24	05	19	21.00%
3	B.A. III Sem-VI	29	20	02	18	10.00%

# History

Sr. No.	Class	No. of Stud. Admitted	No. of Stud. Appeared	No. of Stud. Pass	No. of Stud. Fail	Results in % (Out of Appeared Stud.)
1	B.A. I Sem-II	53	24	16	08	66.66%
2	B.A. II Sem-IV	56	33	23	10	69.69%
3	B.A. III Sem-VI	54	30	25	05	83.33

# Sociology

Sr. No.	Class	No. of Stud. Admitted	No. of Stud. Appeared	No. of Stud. Pass	No. of Stud. Fail	Results in % (Out of Appeared Stud.)
1	B.A. I Sem-II	52	13	13	00	100.00%
2	B.A. II Sem-IV	64	25	25	00	100.00%
3	B.A. III Sem-VI	48	21	21	00	100.00%

### Commerce

Sr. No.	Class		No. of Stud. Admitted	No. of Stud. Appeared	No. of Stud. Pass	No. of Stud. Fail	Results in % (Out of Appeared Stud.)
1	B.Com. I Sem-II	Marathi	39	37	35	02	94.59%
	1 Sciii-ii	English	39	34	31	03	91.17%
		BE	39	27	27	00	100.00%
		FA/C	39	25	24	01	96.00%
		PBM	39	25	24	01	96.00%
		CFOS	39	25	24	01	96.00%
2	B.Com. II Sem-	Marathi	63	46	43	03	93.47%
	IV	English	63	44	42	02	95.45%
		COR A/C	63	44	42	02	95.45%
		BUS STA	63	45	44	01	97.77%
		INC TAX	63	46	42	04	91.30%
		IFS	63	45	42	03	93.33%
		ITBDP-II	63	47	43	04	91.48%
3	B.Com.	Marathi	60	48	45	03	93.75%
	III Sem- VI	English	60	56	54	02	96.42%
		MAN A/C	60	53	48	05	90.56%
		ECO	60	52	47	05	90.38%
		COM LAW	60	52	50	02	96.15%

	IWWW-II	60	48	44	04	91.66%
	E-COM	60	48	45	03	93.75%

#### **❖** Internal Test

The Internal test was conducted at the departmental level in lecture timings with the descriptive written mode at their own convenient date.

#### **\*** Common Test

It was conducted at the departmental level in lecture timings in a descriptive pattern based for 80 Marks. The test was conducted from 20/05/2022 to 27/05/2022.

## **Common Test Result:**

The results of the Common Test were collected by the exam committee within five days after exams at <a href="mailto:snacsiexcom@gmail.com">snacsiexcom@gmail.com</a> in the following format.

#### **Common Test Result**

#### Session 2021-22 (Even Semester)

#### **Industrial Chemistry**

Sr. No.	Class	No. of Stud. Admitted	No. of Stud. Appeared	No. of Stud. Pass	No. of Stud. Fail	Results in % (Out of Appeared Stud.)
1	B.Sc. I Sem-II	19	16	02	14	12.50%
2	B.Sc. II Sem-III	31	22	00	22	00.00%
3	B.Sc. III Sem-VI	20	11	02	09	18.18%
4	M.Sc. I Sem-II	60	40	40	00	100.00%
5	M.Sc. II Sem-IV	29	26	26	00	100.00%

#### **Mathematics**

Sr. No.	Class	No. of Stud. Admitted	No. of Stud. Appeared	No. of Stud. Pass	No. of Stud. Fail	Results in % (Out of Appeared Stud.)
1	B.Sc. I Sem-II	23	17	06	11	35.29%
2	B.Sc. II Sem-IV	47	39	16	23	41.03%
3	B.Sc. III Sem-VI	29	20	08	12	40.00%
4	M.Sc. I Sem-II	40	27	17	10	62.96%
5	M.Sc. II Sem-IV	59	26	08	18	30.76%

# Physics

Sr.	Class	No. of Stud.	No. of Stud.	No. of	No. of	Results in % (Out
No.		Admitted	Appeared	Stud. Pass	Stud. Fail	of Appeared
						Stud.)
1	B.Sc. I Sem-II	30	23	13	10	56.52%
2	B.Sc. II Sem-IV	51	45	32	13	71.00%
3	B.Sc. III Sem-VI	32	26	21	05	81.00%

# **Computer Science**

Sr. No.	Class		No. of Stud. Admitted	No. of Stud. Appeared	No. of Stud. Pass	No. of Stud. Fail	Results in % (Out of Appeared Stud.)
1	B.Sc. I Sem-	II	29	26	10	16	38.00%
2	B.Sc. II Sem	-IV	47	39	05	34	13.00%
3	B.Sc. III Sem-VI		33	26	03	23	12.00%
4	M.Sc. I Sem-II	JAVA	29	25	05	20	20.00%
		DS	29	24	00	24	00.00%
		SE	29	25	01	24	04.00%
		CC	29	25	02	23	08.00%
5	M.Sc. II Sem-IV	AI	27	25	00	25	00.00%
	Sciii 1 V	DAA	27	25	00	25	00.00%

NS	27	26	00	26	00.00%
Mo.C	o. 27	23	00	23	00.00%

## **Environmental Science**

Sr. No.	Class		No. of Stud. Admitted	No. of Stud. Appeared	No. of Stud. Pass	No. of Stud. Fail	Results in % (Out of Appeared Stud.)
1	B.Sc. I Ser	n-II	36	22	00	22	00.00%
2	B.Sc. II Se	m-IV	34	25	17	08	68.00%
3	B.Sc. III Sem-VI		55	47	25	30	53.00%
4	M.Sc. I Sem-II	P-V	30	23	03	20	13.04%
		P-VI	30	23	03	20	13.04%
		P-VII	30	23	04	19	17.39%
		P-VIII	30	23	02	21	08.69%
5	M.Sc. II Sem-IV	P-XIII	25	24	10	14	41.66%
	Seni-1 v	P-XIV	25	23	02	21	26.08%
		P-XV	25	24	11	13	45.83%
		P-VI	25	23	10	13	43.47%

# **Botany**

Sr.	Class	No. of Stud.	No. of Stud.	No. of	No. of	Results in % (Out
No.		Admitted	Appeared	Stud. Pass	Stud. Fail	of Appeared
						Stud.)
<u> </u>						400.000
1	B.Sc. I Sem-II	37	24	24	00	100.00%
2	B.Sc. II Sem-IV	34	27	16	11	59.20%
3	B.Sc. III Sem-VI	55	51	25	26	50.00%

# Chemistry

Sr. No.	Class	No. of Stud. Admitted	No. of Stud. Appeared	No. of Stud. Pass	No. of Stud. Fail	Results in % (Out of Appeared Stud.)
1	B.Sc. I Sem-II	46	28	04	13	23.52%
2	B.Sc. II Sem-IV	46	38	35	03	92.10%
3	B.Sc. III Sem-VI	62	45	32	13	71.11%
4	M.Sc. I Sem-II	60	40	40	00	100.00%
5	M.Sc. II Sem-IV	27	26	26	00	100.00%

# English

Sr. No.	Class	No. of Stud. Admitted	No. of Stud. Appeared	No. of Stud. Pass	No. of Stud.	Results in % (Out of
					Fail	Appeared Stud.)
1	B.A. I Sem-II English (Compulsory)	94	48	25	23	52.02%
	B.A. I Sem-II English Literature	37	14	07	07	50.00%
2	B.A. II Sem-IV English (Compulsory)	101	52	25	27	48.07%
	B.A. II Sem-IV English Literature	24	15	07	08	62.50%
3	B.A. III Sem-VI English (Compulsory)	81	52	26	26	50.00%
	B.A. III Sem-VI English Literature	21	14	06	08	42.58%
4	B.Sc. I Sem II	75	48	27	21	56.25%

# Marathi

Sr. No.	Class	No. of Stud. Admitted	No. of Stud. Appeared	No. of Stud. Pass	No. of Stud. Fail	Results in % (Out of Appeared Stud.)
1	B.A. I Sem-II Marathi (Compulsory)	90	48	37	11	77.00

	B.A. I Sem-II Marathi Literature	42	24	21	03	88.00%
2	B.A. II Sem-IV Marathi (Compulsory)	100	57	50	07	87.00%
	B.A. II Sem-IV Marathi Literature	44	22	18	04	82.00%
3	B.A. III Sem-VI Marathi (Compulsory)	82	54	46	08	85.00%
	B.A. III Sem-VI Marathi Literature	38	23	22	01	96.00%
4	B.Sc. I Sem II	75	46	20	26	43.00%

## **Political Science**

Sr.	Class	No. of Stud.	No. of Stud.	No. of	No. of	Results in % (Out
No.		Admitted	Appeared	Stud. Pass	Stud. Fail	of Appeared
						Stud.)
						0.2.00
1	B.A. I Sem-II	56	33	31	02	93.00%
2	B.A. II Sem-IV	70	40	35	05	87.00%
3	B.A. III Sem-VI	53	38	35	03	92.00%

## **Economics**

Sr. No.	Class	No. of Stud. Admitted	No. of Stud. Appeared	No. of Stud. Pass	No. of Stud. Fail	Results in % (Out of Appeared Stud.)
1	B.A. I Sem-II	35	19	03	16	16.00%
2	B.A. II Sem-IV	42	24	05	19	21.00%
3	B.A. III Sem-VI	28	20	02	18	10.00%

## History

Sr.	Class	No. of Stud.	No. of Stud.	No. of	No. of	Results in % (Out
No.		Admitted	Appeared	Stud. Pass	Stud. Fail	of Appeared
						Stud.)
1	B.A. I Sem-II	53	24	05	19	20.83%
2	B.A. II Sem-IV	56	26	19	07	73.00%
3	B.A. III Sem-VI	54	34	24	10	70.58%

# Sociology

Sr. No.	Class	No. of Stud. Admitted	No. of Stud. Appeared	No. of Stud. Pass	No. of Stud. Fail	Results in % (Out of Appeared Stud.)
1	B.A. I Sem-II	52	23	18	05	80.00%
2	B.A. II Sem-IV	64	35	34	01	98.00%
3	B.A. III Sem-VI	48	39	36	03	92.00%

### Commerce

Sr. No.	Class		No. of Stud. Admitted	No. of Stud. Appeared	No. of Stud. Pass	No. of Stud. Fail	Results in % (Out of Appeared Stud.)
1	B.Com. I Sem-II	Marathi	38	33	25	08	75.75%
	1 Sem-n	English	38	32	21	09	65.65%
		BE	38	27	17	10	62.96%
		FA/C	38	25	13	12	52.00%
		PBM	38	25	00	25	00.00%
		CFOS	38	24	03	21	12.50%
2	B.Com. II Sem-	Marathi	63	45	15	30	33.33%
	IV	English	63	43	20	23	46.51%
		COR A/C	63	44	40	04	90.90%
		BUS STA	63	45	22	23	48.88%

		INC TAX	63	45	08	37	17.77%
		IFS	63	44	05	39	11.36%
		ITBDP-II	63	47	06	41	12.76%
3	B.Com. III Sem- VI	Marathi	60	48	21	27	43.75%
		English	60	56	15	41	26.78%
		MAN A/C	60	53	35	18	66.03%
		ECO	60	52	08	44	15.38%
		COM LAW	60	52	09	43	17.30%
		IWWW-II	60	48	16	32	33.33%
		E-COM	60	48	25	23	52.08%

# Incharge

### Dr. V. A. Sharma Internal Examination Committee

## Member:

Dr. Dinesh N. Satange

Dr. Mangala D. Tambekar